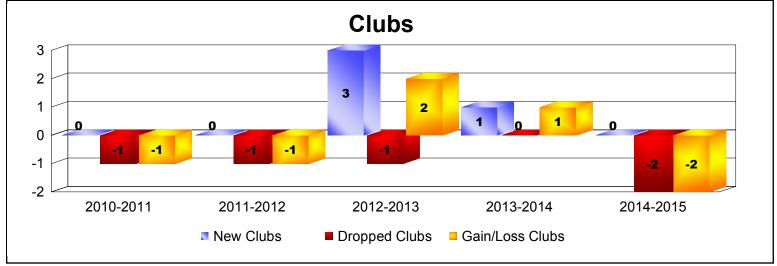
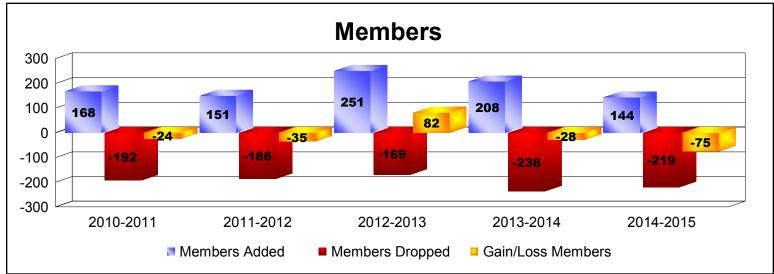
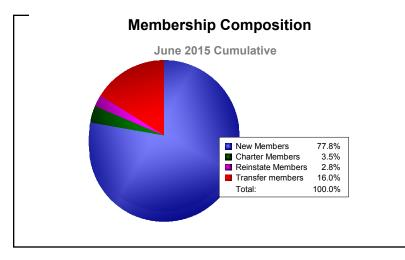
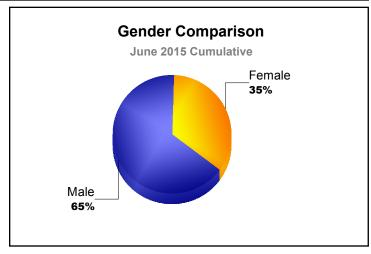
District 201N3 As of June 2015 Cumulative

Year	New Clubs	Dropped Clubs	Gain/ Loss Clubs	New Members	Charter Members	Reinstate Members	Transfer Members	Total Member Added	Total Members Dropped	Gain/ Loss Members
2010-2011	0	-1	-1	136	0	4	28	168	-192	-24
2011-2012	0	-1	-1	127	0	9	15	151	-186	-35
2012-2013	3	-1	2	163	66	5	17	251	-169	82
2013-2014	1	0	1	155	33	8	12	208	-236	-28
2014-2015	0	-2	-2	112	5	4	23	144	-219	-75
Average	1	-1	0	139	21	6	19	184	-200	-16









MBR0065 Page 1 of 1 7/23/2015 9:09:15AM